## List of attachements

Figure 1: A more secure or more insecure future (graph) (Ministry of Defence of Finland)

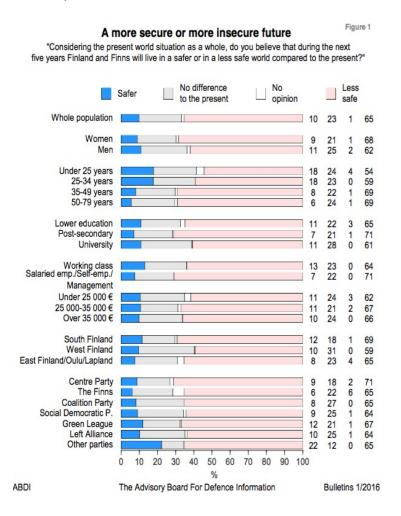


Figure 2: A more secure or more insecure future II (graph) (Ministry of Defence of Finland)

## Figure 2 A more secure or more insecure future "Considering the present world situation as a whole, do you believe that during the next five years Finland and Finns will live in a safer or in a less safe world compared to the present?" No difference No Less Safer to the present opinion safe Autumn 2015 10 23 65 Autumn 2014 14 28 56 Autumn 2013 20 36 43 Autumn 2012 20 33 46 Autumn 2011 17 40 42 Autumn 2010 27 30 41 Autumn 2009 28 30 40 Autumn 2008 18 31 2 49 24 Autumn 2007 29 46 2 20 Autumn 2006 31 47 Autumn 2005 29 23 46

Figure 3: Factors causing concern among the citizens (graph) (Ministry of Defence of Finland)

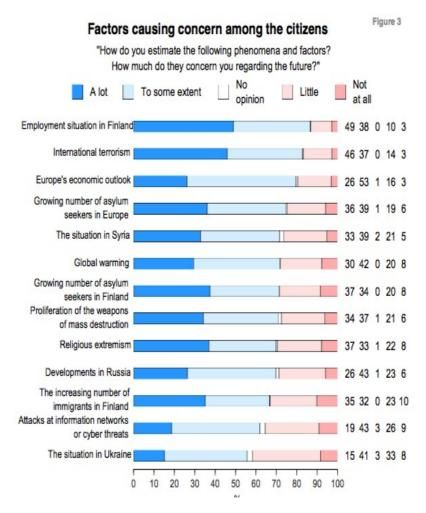


Figure 4: Factors causing concern among the citizens II (graph) (Ministry of Defence of Finland)

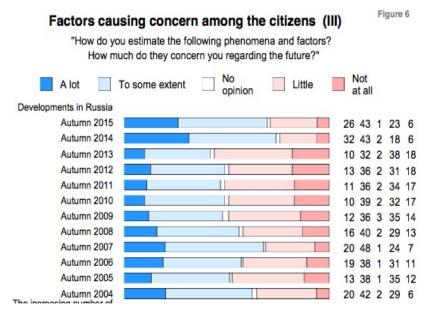


Figure 5: Factors causing concern among the citizens III (graph) (Ministry of Defence of Finland)

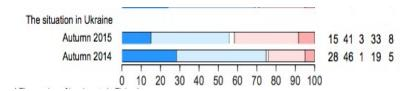


Figure 6: Factors affecting security (graph) (Ministry of Defence of Finland)

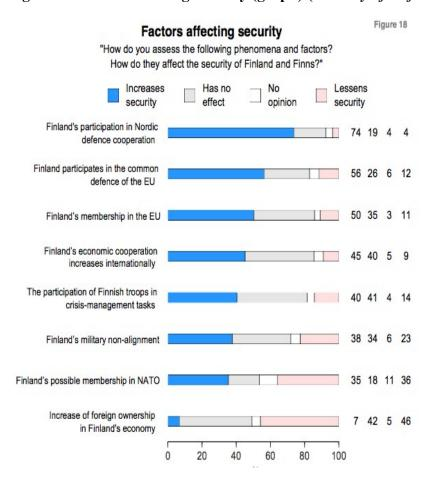


Figure 7: Factors affecting security II (graph) (Ministry of Defence of Finland)

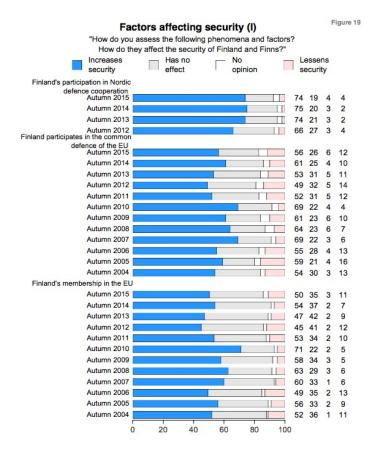


Figure 8: Factors affecting security III (graph) (Ministry of Defence of Finland)

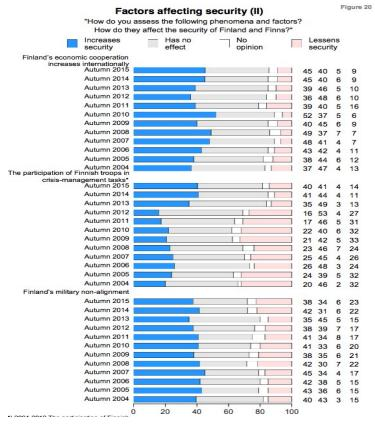


Figure 9: Factors affecting security IV (graph) (Ministry of Defence of Finland)

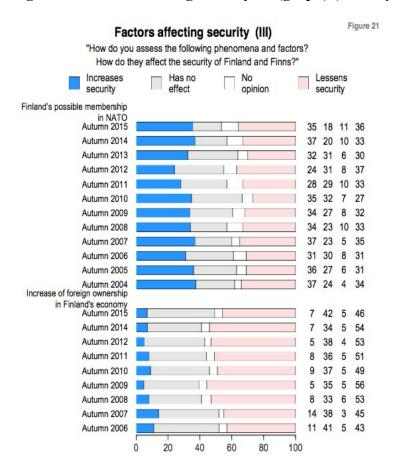


Figure 10: Military cooperation (graph) (Ministry of Defence of Finland)

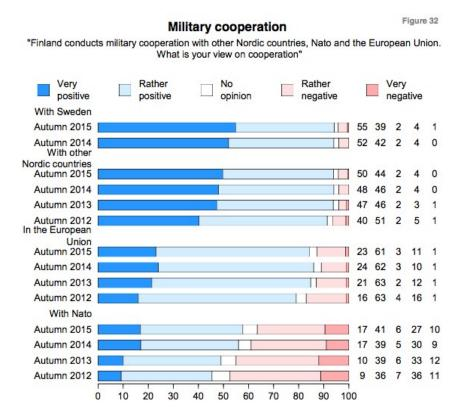


Figure 11: Military cooperation with NATO (graph) (Ministry of Defence of Finland)

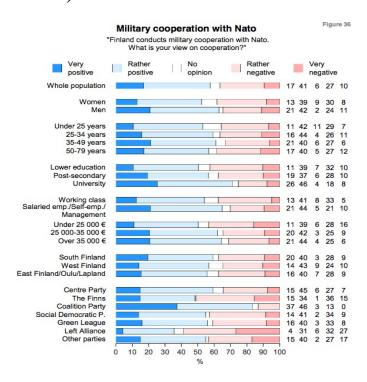


Figure 12: The likelihood of a military threat (graph) (Ministry of Defence of Finland)

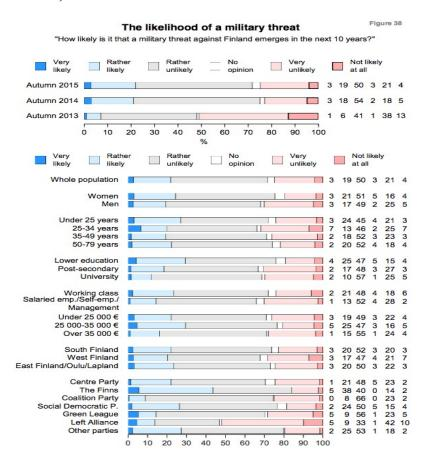


Figure 13: The military situation in Finland's near environs (graph) (Ministry of Defence of Finland)

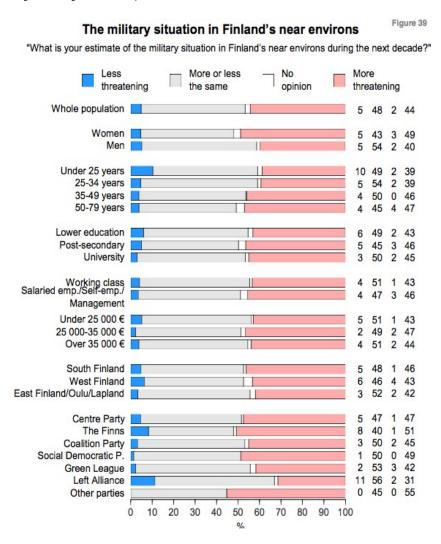


Figure 14: The military situation in Finland's near environs II (graph) (Ministry of Defence of Finland)

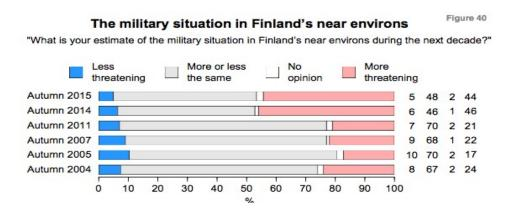


Figure 15: The impact of Russia's recent activities on Finland's security (graph) (Ministry of Defence of Finland)

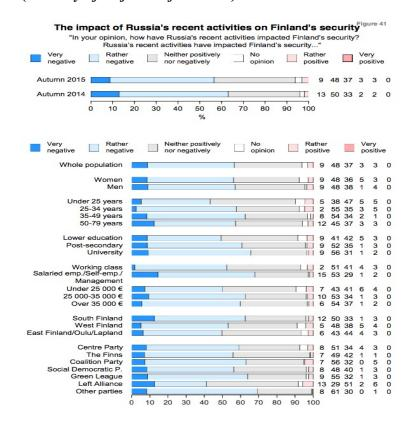


Figure 16: Military alignment or non-alignment (graph) (Ministry of Defence of Finland)

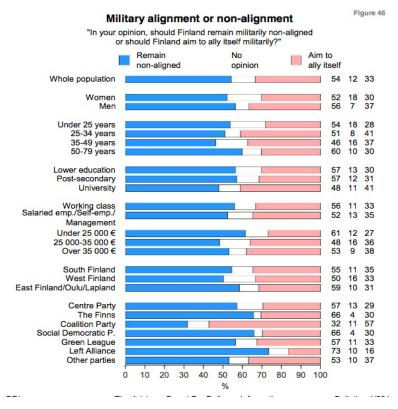


Figure 17: NATO membership (graph) (Ministry of Defence of Finland)

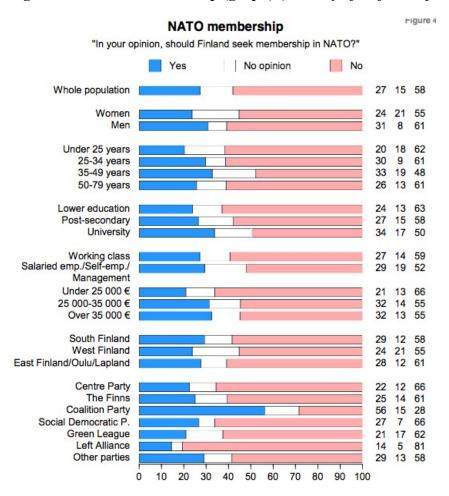


Figure 18: NATO membership II (graph) (Ministry of Defence of Finland)

